Daily Market Update

Monday, April 3, 2017

Cambodia Securities Exchange

Research Team research@yuantacambodia.com, +855-23-860-800



News Highlight

CSX Index			
Value	1D Chg %	1D Vol	Mkt cap (KHRbn)
354.9	-0.90	497	801

Stock Market

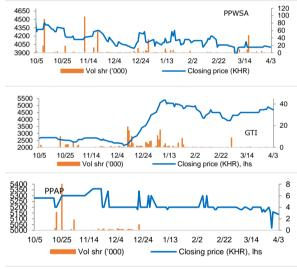
Trading activity by major type of investors Sell (%) Buy (%) % of trading vol. 1D MTD ЗN 1D MTD ЗM DI 79.9 79.9 43 5 799 79.9 13 1 DS 0.0 0.0 0.0 07 0.0 28 IC 0.0 00 0.0 00 00 0.0 20.1 20.1 55.7 20.1 20.1 84.1 FI


DI: domestic individual investors; DS: domestic securities firms; LC: local general corporation; FI: foreign investors

Stock indicators

Stock	Closina	1D	MTD	YTD	1M	1M	MTD	Market
svmbol	(KHR)	chg	chg	chg	high		trading	
Symbol	(KLIX)	(%)	(%)	(%)	(KHR)	(KHR)	vol (shr)	(KHRbn)
PWSA	4,000	-0.50	-0.50	-2.44	4,100	3,800	397	348
GTI	4,700	-4.08	-4.08	8.80	4,900	4,100	100	188
PPAP	5,140	-0.39	-0.39	-1.15	5,400	5,020	0	106
PPSP	2,750	1.85	1.85	-3.85	2,920	2,560	0	159

Performance of stocks





Key financials 2016 Unaudited!	PPWSA	GTI	PPAP	PPSP	
Revenue (KHRbn)	198.2	331.41	66.1	38.19	
EBIT (KHRbn)	57.7	15.56	24.4	9.52	
Net profit (KHRbn)	50.5	21.16	16.6	5.84	
EBIT margin (%)	29.1	4.69	37.0	24.93	
Net margin (%)	25.5	6.39	25.1	15.28	
Revenue (% YoY)	3.6	44.13	7.5	-42.4	
EBIT (% YoY)	5.6	331.70	8.9	-61.8	
Net profit (% YoY)	-6.4	389.76	28.0	-65.0	
EPS (KHR) (ttm)	580	529	801	101	
P/E (x) (ttm)	6.89	8.88	6.42	27.27	
P/B (x) (mrq)	0.42	0.69	0.20	1.08	
NOTE: ttm = trailing twelve months; mrq = most recent quarter; P/E & P/B based on the last closing price: *PPAP's EPS is based on weighted outstanding shares					

on the last closing price; *PPAP's EPS is based on weighted outstanding shares Source: YSC Research

Forex			
Forex	Value*	1D Chg (%)	1M Chg (%)
USD/KHR	4,008	0.07	0.15
Source: National Bank	of Cambodia		

DISCLAIMER

This report is prepared for information purposes only to whom it may concern. The information contained in this report was obtained from available sources we consider reliable, and it may be subject to change without notice. The report is not a solicitation of any offer to buy or sell any security. Neither Yuanta Securities (Cambodia) Plc nor its employees accept liability whatsoever for any loss arising from the use of the contents in this report. It is copyrighted material and may not be reproduced, transmitted, quoted, or distributed in any manner without the prior written consent of Yuanta Securities (Cambodia) Plc

CSX Index retreats 0.90% Today, the CSX index retreated 0.90% to 354.9 pts. While PPSP shares rose 1.85%, PPWSA, GTI, and PPAP shares dropped 0.50%, 4.08%, and 0.39% respectively. This morning, only 497 shares changed hands. (*Source: YSC Research*)

Economy and Industry

Investors voice concerns over uncertainty in garment sector Investors in the garment sector are concerned about uncertainties caused by rising annual minimum wages, political instability, and the unpredictable customs duties on exports, Van Sou leng, president of the Garment Manufacturers Association of Cambodia (GMAC), said at a meeting with the Commerce Ministry and International Labor Organization last week. According to Sou leng, investors are not sure whether to invest in Cambodia, and want reassurance, such as details on how much worker salaries will increase each year. Commerce Ministry spokeswoman Soeng Sophary said that all countries increase worker salaries in line with improvements in skills and productivity, so the minimum wage will continue to increase. (*Source: Khmer Times*)

GDT extends deadline of corporate tax filings The General Department of Taxation (GDT) has announced a one-month extension to its traditional Mar 31 deadline for companies to submit their annual corporate tax filings, giving companies until Apr 30 to do so without penalty. In a Facebook posting issued after the annual deadline elapsed on Friday, it said the extension would allow companies to better comply with proper filing procedures. Clint O'Connell, head of Cambodia Tax Practice at foreign investment advisory and tax firm DFD Cambodia, said the reasoning behind the unprecedented move was clear, explaining that the government was now in its first full year since abolishing its poorly regulated and grossly inefficient estimated-tax regime, was enforcing its morestringent real tax regime on all companies, including small and medium-sized enterprises (SMEs) that previously paid little or no taxes. Meanwhile, he speculated that the extension could serve another purpose. He pointed out that in January, the GDT announced a general amnesty for companies that had operated under the estimated regime, allowing them to correct their statements without fear of being slapped with retroactive tax bills, and a delay may help some of them enter the amnesty agreement. However, some legal experts argue the last-minute move could be sending the wrong message to taxpayers. (Source: Phnom Penh Post)

Corporate News

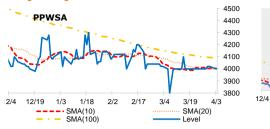
Telecom Cambodia earns \$1mn in net profit in 2016 State-owned Telecom Cambodia earned \$18.6mn in revenue with a net profit of \$1mn in 2016, marking a turnaround from a loss of \$724,746 the previous year, according the company's unaudited report. The change in fortunes was due to the increase in the number of customers, particularly internet users. Transit fees, which are charged for connecting people for the networks of other service providers, came to \$8.5mn, contributing significantly to total revenue. According to the Minister of Posts and Telecommunications, more than 30 companies currently provide internet services in Cambodia , but there are few big firms with national reach. He said the number of SIM card users nationwide now stands at 19.6mn, while there are about 8mn internet users. The government's ICT policy aims to have 100% coverage for phone lines in the country by 2020, along with 100% broadband internet coverage in cities and 80% in rural areas. (*Source: Khmer Times*)

Daily Market Update, Monday, April 03, 2017

Research Team research@yuantacambodia.com, +855-23-860-800

Technical Indicators

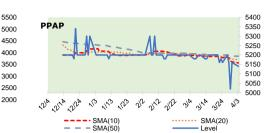






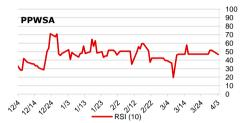
SMA(100)

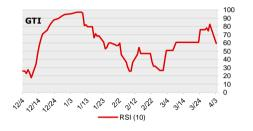
_ · **_**



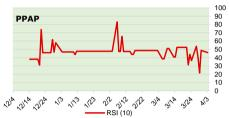
Yuanta Securities (Cambodia)

Relative Strength Index





Level



NOTE: SMA(n) = n-day simple moving average, RSI (10) = 10-day relative strength index Source: YSC Research

DISCLAIMER

This report is prepared for information purposes only to whom it may concern. The information contained in this report was obtained from available sources we consider reliable, and it may be subject to change without notice. The report is not a solicitation of any offer to buy or sell any security. Neither Yuanta Securities (Cambodia) Plc nor its employees accept liability whatsoever for any loss arising from the use of the contents in this report. It is copyrighted material and may not be reproduced, transmitted, quoted, or distributed in any manner without the prior written consent of Yuanta Securities (Cambodia) Plc.