# **Daily Market Update**

Economy and Industry

### Friday, June 09, 2017

Research Team research@yuantacambodia.com, +855-23-860-800



# Cambodia Securities Exchange

CSX Index			
Value	1D Chg %	1D Vol	Mkt cap (KHRbn)
333.0	0.00	16,278	752

## News Highlight Stock Market

**CSX index closes unchanged** Today, the CSX index closed unchanged at 333.0 pts as all the listed stocks finished unmoved. This morning, 16,278 shares were traded.

**PAS** shares end at KHR5,100 for second day straight Shares in Sihanoukville Autonomous Port (PAS) ended at KHR5,100 for a second day straight. Only 6,944 shares changed hands this morning. Based on the last close and 2016 expected adjusted

**Cambodia urged to adopt innovative economic strategies** A report, published earlier this week by Germany's Deutsche Bank, urges Cambodia to ditch its antiquated growth model and adopt more innovative economic strategies that better respond to rapid changes in the global economy. Densi Hew, director of the policy support unit at the Asia-Pacific Economic Cooperation Secretariat and a contributor to the report, said it is important for each country in ASEAN to develop their economies according to specialized strengths. Cambodia and Laos, in particular, should seek to chart a different course in the

region rather than following growth models of more developed economies such as

Malaysia or Thailand, he said. Boon-Hiong Chan, head of market advocacy for Asia-

Pacific at Deutsche Bank and lead author of the report, said that Cambodia needs to

actively address its future levels of competitiveness. Part of that should be to focus on the

country's young demographics. He added that with relatively youthful demographics, the

Kingdom may not be ideal for low wage and high staff count industries, but new

industries, especially those that are technology and software driven. Miguel Chanco, lead ASEAN analyst for the Economist Intelligence Unit, agreed on the necessity for Cambodia

to transition to higher-skilled jobs in order to move up the value chain, especially given the

effects of increased automation and low-wage competition from much larger economies

like Myanmar and Vietnam. (Source: Phnom Penh Post)

earnings, the stock is trading at a P/E of 9.01x. (Source: YSC Research)

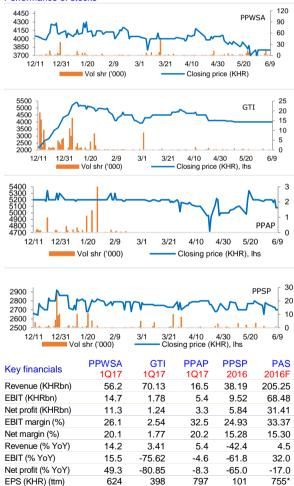
Trading activity by major type of investors

% of		Sell (%)			Buy (%)	
trading vol.	1D	MTD	ЗM	1D	MTD	ЗM
DI	50.6	30.7	24.8	14.3	37.6	30.5
DS	0.0	2.1	1.5	0.0	21.7	12.8
LC	0.0	0.0	0.0	0.0	0.0	0.0
FI	49.4	67.2	73.6	85.7	40.7	56.7
DI: domestic in corporation; FI			3: domestic	securities fi	rms; LC: loca	al general

#### Stock indicators

Stock symbol	Closing (KHR)	1D chg (%)	MTD chg (%)	YTD chg (%)	1M high (KHR)	low	trading	Market cap (KHRbn)
PWSA	3,800	0.00	0.00	-7.32	3,950	3,700	21,688	330
GTI	4,000	0.00	0.00	-7.41	4,060	4,000	600	160
PPAP	5,080	0.00	-2.31	-2.31	5,400	4,720	50,211	105
PPSP	2,700	0.00	-2.88	-5.59	2,920	2,560	847	156
PAS	5,100	0.00	#N/A	#N/A	#N/A	#N/A	20,742	437

Performance of stocks



P/B (x) (mrq) 0.41 0.60 0.20 1.06 0.95\*\* NOTE: ttm = trailing twelve months; mrq = most recent quarter; P/E & P/B based on the last closing; \*Based on adjusted net income;\*\*Book value at end of 2Q16 Source: YSC Research

10.05

6.38

26.77

9.01\*

6.09

Forex			
Forex	Value*	1D Chg (%)	1M Chg (%)
USD/KHR	4,080	0.05	0.97
Source: National Bank of	of Cambodia		

#### DISCLAIMER

P/E (x) (ttm)

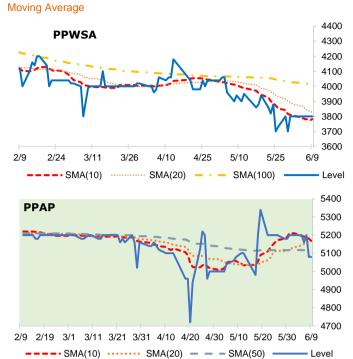
This report is prepared for information purposes only to whom it may concern. The information contained in this report was obtained from available sources we consider reliable, and it may be subject to change without notice. The report is not a solicitation of any offer to buy or sell any security. Neither Yuanta Securities (Cambodia) Plc nor its employees accept liability whatsoever for any loss arising from the use of the contents in this report. It is copyrighted material and may not be reproduced, transmitted, quoted, or distributed in any manner without the prior written consent of Yuanta Securities (Cambodia) Plc

### Daily Market Update, Friday, June 09, 2017

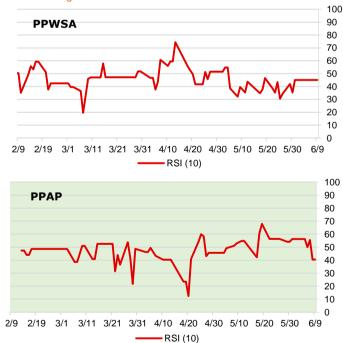
Research Team research@yuantacambodia.com, +855-23-860-800



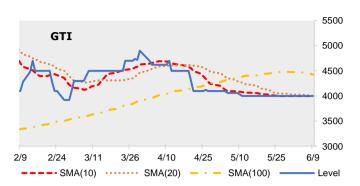
# Technical Indicators

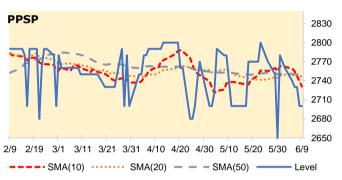


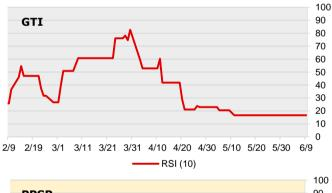
**Relative Strength Index** 



NOTE: SMA(n) = n-day simple moving average, RSI (10) = 10-day relative strength index Source: YSC Research









#### DISCLAIMER

This report is prepared for information purposes only to whom it may concern. The information contained in this report was obtained from available sources we consider reliable, and it may be subject to change without notice. The report is not a solicitation of any offer to buy or sell any security. Neither Yuanta Securities (Cambodia) Plc nor its employees accept liability whatsoever for any loss arising from the use of the contents in this report. It is copyrighted material and may not be reproduced, transmitted, quoted, or distributed in any manner without the prior written consent of Yuanta Securities (Cambodia) Plc.