# **Daily Market Update**

#### Monday, February 12, 2018

Research Team research@yuantacambodia.com, +855-23-860-800



# CSX Stocks CSX Index Value 1D % Chg 1D Vol Mkt Cap (KHR'bn) 336.5 -0.57 1,520 766

#### **Stock Indicators**

Stock	Close (KHR)	1D chg (%)	MTD chg (%)	YTD chg (%)	1M high (KHR)	1M low (KHR)	MTD vol (shr)	Mkt cap (KHR'bn)
<b>PWSA</b>	3,690	-0.27	-4.40	-4.40	3,800	3,500	50,082	321
GTI	4,140	0.00	-11.9	-11.9	4,980	3,860	64,954	166
PPAP	5,400	1.89	5.06	5.06	5,400	4,720	84,404	112
PPSP	2,900	-4.61	2.84	2.84	3,120	2,560	22,604	168
PAS	5,080	0.00	-0.39	NA	5,100	5,000	25,085	436

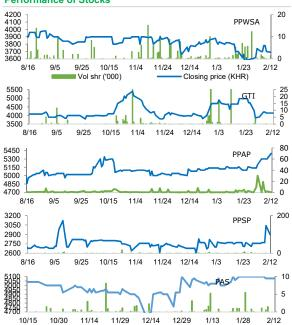
1D = 1 Day; 1M= 1 Month; MTD = Month-To-Date; YTD = Year-To-Date; Chg = Change; Vol = Volume; shr = share; Mkt cap = Market capitalization

#### **Trading Activity by Major Type of Investors**

% of	Sell (%)			Buy (%)		
trading vol.	1D	MTD	3M	1D	MTD	3M
DI	34.2	18.0	40.2	34.9	4.2	23.8
DS	0.0	0.3	0.0	0.0	0.0	0.7
LC	0.0	0.0	0.0	0.0	0.0	0.0
FI	65.8	81.7	59.7	65.1	95.8	75.5

DI: domestic individual investors; DS: domestic securities firms; LC: local general corporation; FI: foreign investors

#### Performance of Stocks



Key Financials	<b>PPWSA</b> 1~3Q17	<b>GTI</b> 1~3	PPAP Q17	PPSP 2016	PAS 2016
Revenue (KHR'bn)	168.6	253.2	57.1	38.2	209.0
EBIT (KHR'bn)	52.8	12.8	22.7	9.5	54.6
Net profit (KHR'bn)	22.8	10.3	16.4	5.8	26.7
EBIT margin (%)	31.3	5.1	39.8	24.9	26.1
Net margin (%)	13.5	4.1	28.8	15.3	12.8
Revenue (% YoY)	11.5	-0.7	14.5	-42.4	5.1
EBIT (%YoY)	7.0	-6.2	18.0	-61.8	3.9
Net profit (%YoY)	-24.8	-46.3	23.6	-65.0	-30.2
EPS (KHR) (ttm)	494.6	310.2	963.8	100.8	311.5
P/E (x) (ttm)	7.46	13.35	5.60	28.76	13.64
P/B (x) (mrq)	0.74	0.60	0.21	1.14	0.83

NOTE: ttm= trailing-twelve months: mrg = most recent quarter:

#### **News Highlights**

#### Stock Market

**CSX index retreats 0.57%** Today, the CSX index retreated 0.57% from the previous close to 336.5 pts. PPWSA shares finished down 0.27% to KHR3,690, while PPSP shares fell 4.61% to KHR2,900. PPAP shares rose 1.89% to KHR5,400. This morning, 1,520 shares were traded. (*Source: YSC Research*)

#### **Economy and Industry**

Koh Rong placed under Cambodia's first marine national park The Koh Rong archipelago off the coast of Sihanoukville—which encompasses seven islands: Koh Rong, Koh Rong Samloem, Koh Koun, Koh Touch, Koh Tatiem, Koh Mnoas Krav and Koh Mnoas Knong—are now placed under Cambodia's first marine national park, the Koh Rong National Park, following a sub-decree signed by Prime Minister Hun Sen. The establishment of the new national park, which covers 52,448 hectares of land and water surface, aims to protect the national resources and biodiversity of the islands, while promoting ecotourism initiatives with a small ecological footprint. The Ministry of Environment is responsible for the management of the Koh Rong National Park, a task it will perform in cooperation with other relevant ministries and local authorities. (Source: Khmer Times)

#### **Corporate News**

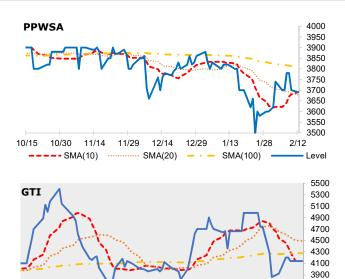
**CBRE reaches an agreement to manage Diamond Twin Tower** CBRE Cambodia reached an agreement with DTT Property Management Co, Ltd, to manage the class-A office space at Diamond Twin Tower in Koh Pich. The project, which will be finished by mid-2018, occupies a prime position adjacent to a main entrance way to Koh Pich and comprises of two towers: a 32-storey serviced apartment block of 352 units and a 30-storey high-grade office tower that also includes retail space. CBRE will be in charge of repair and maintenance of the buildings as well as attracting high quality tenants, according to David Brunt, asset manager at CBRE Cambodia. (Source: Khmer Times)

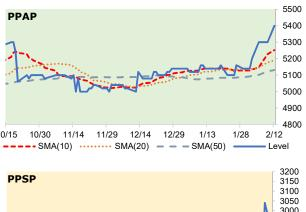
DISCLAIMER This report is prepared for information purposes only to whom it may concern. The information contained in this report was obtained from available sources we consider reliable, and it may be subject to change without notice. The report is not a solicitation of any offer to buy or sell any security. Neither Yuanta Securities (Cambodia) Plc nor its employees accept liability whatsoever for any loss arising from the use of the contents in this report. It is copyrighted material and may not be reproduced, transmitted, quoted, or distributed in any manner without the prior written consent of Yuanta Securities (Cambodia) Plc

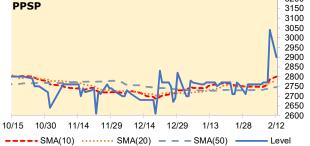


## Yuanta Securities (Cambodia)

#### **Moving Average**







### **Relative Strength Index**

10/30

11/14

---- SMA(10) ····· SMA(20)

11/29

12/14

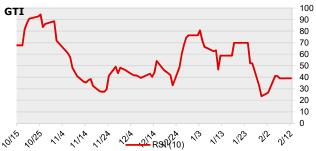
12/29

1/13

SMA(100)

10/15









NOTE: SMA(n) = n-day simple moving average, RSI (10) = 10-day relative strength index Source: YSC Research

3700

3500

Level

2/12

1/28