# **Daily Market Update**

## Friday, January 20, 2017

Research Team research@yuantacambodia.com, +855-23-860-800



Cambodia S	ecurities Excha	ange	
CSX Index			
Value	1D Chg %	1D Vol	Mkt cap (KHRbn)
365.4	-1.77	15,576	825

#### Trading activity by major type of investors

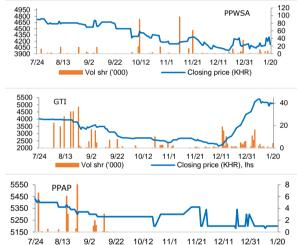
% of		Sell (%)			Buy (%)	
trading vol.	1D	MTD	3M	1D	MTD	ЗM
DI	80.7	46.6	26.7	8.0	20.9	27.3
DS	0.0	1.8	0.8	0.0	2.3	1.9
LC	0.0	0.0	0.1	0.0	0.0	0.0
FI	19.3	51.5	67.1	92.0	76.8	70.8
Distance and a first in	all of all she will find	DC	No. 1	· · · · · · · · · · · · · · · · ·		al management

DI: domestic individual investors; DS: domestic securities firms; LC: local general corporation; FI: foreign investors

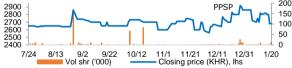
#### Stock indicators

Stock	ock Closina	1D	MTD	YTD	1M	1M	MTD	Market
symbol	(KHR)	chg	chg	chg	high		trading	cap
Symbol		(%)	(%)	(%)	(KHR)	(KHR)	vol (shr)	(KHRbn)
PWSA	4,120	-4.19	0.49	0.49	4,300	4,020	31,512	358
GTI	5,100	0.39	18.06	18.06	5,400	3,250	48,413	204
PPAP	5,200	0.00	-1.89	-1.89	5,400	5,180	2,347	108
PPSP	2,680	0.00	-6.29	-6.29	2,920	2,560	27,185	155

#### Performance of stocks



Vol shr ('000) — Closing price (KHR), lhs



Key financials (1~3Q16)	PPWSA	GTI	PPAP	PPSP	
Revenue (KHRbn)	151.3	254.86	49.83	29.55	
EBIT (KHRbn)	49.3	13.69	19.24	7.76	
Net profit (KHRbn)	30.3	19.14	13.29	5.05	
EBIT margin (%)	32.6	5.37	38.62	26.27	
Net margin (%)	20.0	7.51	26.67	17.08	
Revenue (% YoY)	7.0	63.27	8.07	-50.33	
EBIT (% YoY)	19.7	-40.59	6.57	-67.41	
Net profit (% YoY)	-23.1	-0.21	20.16	-68.95	
EPS (KHR) (ttm)	507	110	773	97	
P/E (x) (ttm)	8.13	46.33	7.08	27.71	
P/B (x) (mrq)	0.45	0.74	0.21	1.06	
NOTE: ttm = trailing twelve months; mrq = most recent quarter; P/E & P/B based on the last closing price; *PPAP's EPS is based on weighted outstanding shares Source: YSC Research					
Forex					
Forex	Value	* 1D C	Chg (%)	1M Chg (%)	

Forex	Value*	1D Chg (%)	1M Chg (%)		
USD/KHR	4,030	0.00	-0.37		
Source: National Bank of Cambodia					

### DISCLAIMER

This report is prepared for information purposes only to whom it may concern. The information contained in this report was obtained from available sources we consider reliable, and it may be subject to change without notice. The report is not a solicitation of any offer to buy or sell any security. Neither Yuanta Securities (Cambodia) Plc nor its employees accept liability whatsoever for any loss arising from the use of the contents in this report. It is copyrighted material and may not be reproduced, transmitted, quoted, or distributed in any manner without the prior written consent of Yuanta Securities (Cambodia) Plc

<b>News Highlight</b>
Stock Market

**CSX** index retreats on water supplier loss Today, the CSX index fell 1.77% from the previous close to 365.4 pts, as PPWSA shares lost 4.19%. While PPAP and PPSP shares remained unchanged, GTI shares rose 0.39%. This morning, 15,576 shares changed hands.

#### Weekly Summary

PPWSA shares ended at KHR4,120, up 0.98% from last Friday. The volume trading this week came to 14,784 shares.

GTI shares fell 1.16% from last week close to KHR5,100, with a trading volume of 5,705 shares.

PPAP shares finished the week unmoved, closing at KHR5,200 for a seventh trading day straight. Over the last five days, only 1,078 shares have changed hands.

PPSP shares posted a weekly loss of 4.29%, and saw a weekly trading volume of 12,551 shares. (*Source: YSC Research*)

#### Industry and Economy

**Airport passenger traffic rises 8.5% YoY** Passenger traffic at the country's three international airports rose 8.5% YoY last year, according to data from Cambodia Airports. The data showed that Phnom Penh International Airport maintained its double-digit growth at 10%, receiving some 3.39 million passengers in 2016. Sihanoukville International Airport, on the other hand, experienced a 66% YoY surge, breaking the 150,000 passenger mark for the first time. Meanwhile, YoY growth at Siem Reap International Airport was 5.5% with 3.47 million passengers—the slowest rate of growth in the past four years. The passenger traffic rise was due to an increase in the number of Chinese tourists along with local outbound tourists. (*Source: Khmer Times*)

**SECC to stop issuing derivatives licenses** The Securities and Exchange Commission of Cambodia (SECC) will stop issuing any new licenses for central counterparty for derivatives trading after issuing four licenses so far, saying it is optimal for a small market like Cambodia. Sok Dara, SECC's deputy director-general, said the market regulator wanted to gauge the effectiveness of the country's derivatives market, but added that the suspension of license issuance did not apply to derivatives brokers. According to the SECC, foreign exchange, which includes US dollars, the British pound, the euro, and the Japanese yen, is available for trading on the derivatives market. Also included are gold and silver, and other commodities on the spot market. (*Source: Khmer Times*)

#### **Corporate News**

Logistic firm DSV starts operations in Cambodia Global logistic firm DSV started operations in Cambodia following its acquisition last year of UTI Worldwide and its office in the Kingdom. DSV acquired UTI Worldwide in Jan 2016 for a reported \$1.35bn, taking over all of UTI's operations in 58 different countries, including Cambodia. According to a company representative, the new local branch, DSV Cambodia, has one office in Phnom Penh and will focus mainly on air and sea freight. It will also provide warehousing, buyer consolidation, project transport, and customs clearance services, according to a press release. (Source: Phnom Penh Post)

# Daily Market Update, Friday, January 20, 2017 Research Team research@yuantacambodia.com, +855-23-860-800

# Yuanta Securities (Cambodia)

5500

5000

4500

4000

3500

3000

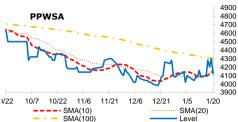
2500

2000

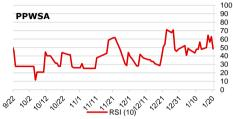
SMA(20)

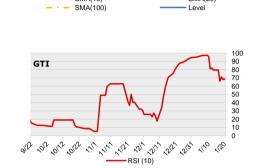
#### **Technical Indicators**

#### Moving Average



# Relative Strength Index

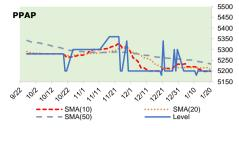


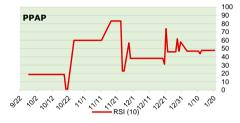


GTI

- • SMA(10)

9/22 10/7 10/22 11/6 11/21 12/6 12/21 1/5 1/20





NOTE: SMA(n) = n-day simple moving average, RSI (10) = 10-day relative strength index Source: YSC Research

#### DISCLAIMER

This report is prepared for information purposes only to whom it may concern. The information contained in this report was obtained from available sources we consider reliable, and it may be subject to change without notice. The report is not a solicitation of any offer to buy or sell any security. Neither Yuanta Securities (Cambodia) Plc nor its employees accept liability whatsoever for any loss arising from the use of the contents in this report. It is copyrighted material and may not be reproduced, transmitted, quoted, or distributed in any manner without the prior written consent of Yuanta Securities (Cambodia) Plc.