Daily Market Update

Thursday, February 21, 2019

Stock Indicators

Research Team research@yuantacambodia.com, +855-23-860-800



Yuanta Securities (Cambodia)

CSX Stocks								
CSX Index								
Value	1D % Chg	1D Vol	Mkt Cap (KHR'bn)					
595.0	-0.18	8,182	2,192					

News Highlights Stock Market

CSX index falls slightly Today, the CSX index fell slightly, down 0.18% from the previous close to 595.0pts. The index drop was solely due to drop in GTI shares, which lost 2.22% to close at KHR4,400. The other stocks were unchanged. This morning, only 8,182 shares were traded. (Source: YSC Research)

Economy and Industry

Sen Sok district sees strong increase in land price, report says According to Key Real Estate's land price research report, Sen Sok district saw the fastest growing land prices with a 17.1% growth rate from the beginning of the year. This is followed by Meanchey district, with a growth rate of 16%, Dangkor district 12.1%, Prek Pnov 10.1%, and Russey Keo district 9.6%. Chbar Ampov district land prices grew 9.3%, Toul Kork 6.3%, Por Sen Chey 5.5% and Prampi Makara 2.9%. Daun Penh prices increased by 1.7% and Chamkarmon 1%I However, Chroy Changvar saw no increase. Key Real Estate Co Ltd director Sorn Seap said the recovery in Sen Sok district land prices is due to current large projects such as shopping malls, commercial centers, condominiums, offices, and homes. Cambodian Valuers and Estate Agents Association vice-president Ping Serey said an overall review of the status of the capital's land prices shows that fastest changes in both real estate and population can be seen in Sen Sok district. The arrival of major supermarkets will cause larger projects to emerge in the near future, he added. (Source: Post Property)

Govt calls for public bidding for 60MW solar project The government is calling on private firms to enter the bidding process for the construction of a 60MW solar plan project in Kampong Chhnang province. The plant, backed by finance from the Asian Development Bank (ADB) and the governments of Singapore and Canada, will be built on a build-own-operate (BOO) basis, according to a statement issued by Electricite du Cambodge (EDC), a state-run utility. EDC will purchase the electric power generated at the plant under a long-term power purchase agreement (PPA), with the tariff set below \$0.076 KWh, EDC said. The project includes the construction of a substation and a transmission interconnection system to supply power to the grid, according to ADB. (Source: Khmer Times)

MTD YTD 1M Close 1D chg 1M Iow MTD vol Mkt cap Stock chg chg high (KHR) (KHR'bn) (%) (KHR) (shr) (KHR) (%) (%) PWSA 5,700 0.00 0.00 35.71 6,300 5,000 496 93,160 6,640 GTI 4.400 -2.22 -21.15 1.85 4.400 3,776 176 201 PPAP 9.700 0.00 -7.62 26.30 11.540 4.720 29,265 PPSP 2.960 0.00 -4.21 2.07 3.500 2.450 40.872 213 PAS 12.900 0.00 10.26 27.72 14.100 10.000 119.155 1.106

1D = 1 Day; 1M= 1 Month; MTD = Month-To-Date; YTD = Year-To-Date; Chg = Change; Vol = Volume; shr = share; Mkt cap = Market capitalization

Trading Activity by Major Type of Investors

% of	Sell (%)				Buy (%)		
trading vol.	1D	MTD	3M	1D	MTD	3M	
DI	62.4	48.8	47.6	47.6	45.7	44.4	
DS	1.2	3.7	4.7	37.9	4.3	4.2	
LC	0.0	0.0	0.0	0.0	0.0	0.0	
FI	36.4	47.2	47.5	14.5	50.0	51.3	

DI: domestic individual investors; DS: domestic securities firms; LC: local general corporation; FI: foreign investors

Performance of Stocks

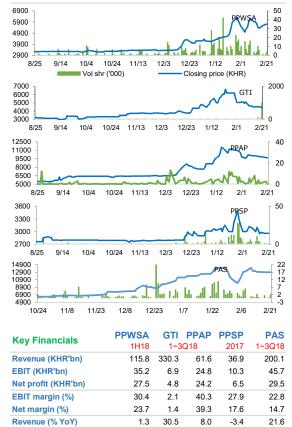
EBIT (%YoY)

P/E* (x) (ttm)

P/B** (x) (mrq)

Net profit (%YoY)

EPS (KHR) (ttm)



-5.9

88.8

533.2

8.80

1.11

NOTE: ttm= trailing-twelve months; mrq = most recent quarter; *Earnings adjusted for unrealized forex gain/loss for PPWSA and PAS **Excluding equity of non-common shares for PPWSA, PPAP and PAS

-48.7

-53.4

-70.2

0.63

9.3

47.3

6.83

1.04

1420.0

8.2

11.2

112.1

32.80

1.39

1.3

118.4

479.7

24.93

3.79

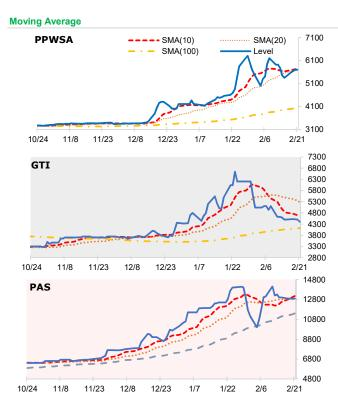
DISCLAIMER This report is prepared for information purposes only to whom it may concern. The information contained in this report was obtained from available sources we consider reliable, and it may be subject to change without notice. The report is not a solicitation of any offer to buy or sell any security. Neither Yuanta Securities (Cambodia) PIc nor its employees accept liability whatsoever for any loss arising from the use of the contents in this report. It is copyrighted material and may not be reproduced, transmitted, quoted, or distributed in any manner without the prior written consent of Yuanta Securities (Cambodia) Plc

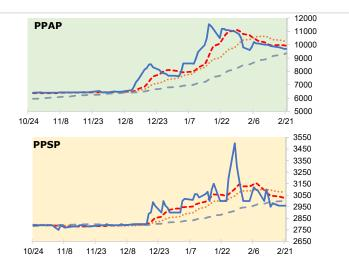
Daily Market Update, Thursday, February 21, 2019

Research Team research@yuantacambodia.com, +855-23-860-800

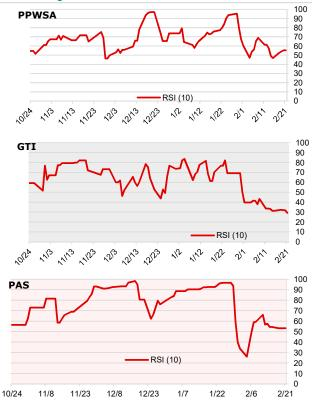


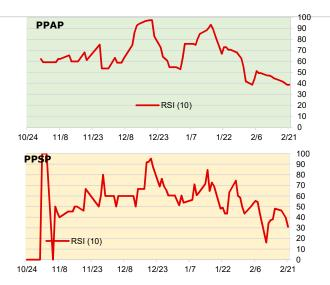
Technical Indicators











NOTE: SMA(n) = n-day simple moving average, RSI (10) = 10-day relative strength index Source: YSC Research

DISCLAIMER This report is prepared for information purposes only to whom it may concern. The information contained in this report was obtained from available sources we consider reliable, and it may be subject to change without notice. The report is not a solicitation of any offer to buy or sell any security. Neither Yuanta Securities (Cambodia) Plc nor its employees accept liability whatsoever for any loss arising from the use of the contents in this report. It is copyrighted material and may not be reproduced, transmitted, quoted, or distributed in any manner without the prior written consent of Yuanta Securities (Cambodia) Plc