# **Daily Market Update**

#### Friday, November 22, 2019

Research Team research@yuantacambodia.com, +855-23-860-800



# CSX Stocks CSX Index Value 1D % Chg 1D Vol Mkt Cap (KHR'bn) 783.9 0.81 4,933 2,887

#### **Stock Indicators**

| Stock | Close<br>(KHR) | 1D chg<br>(%) | MTD<br>chg<br>(%) | YTD<br>chg<br>(%) | 1M<br>high<br>(KHR) | 1M low<br>(KHR) | MTD vol<br>(shr) | Mkt cap<br>(KHR'bn) |
|-------|----------------|---------------|-------------------|-------------------|---------------------|-----------------|------------------|---------------------|
| PWSA  | 5,940          | 0.34          | -2.94             | 41.43             | 6,200               | 5,880           | 37,330           | 517                 |
| GTI   | 4,480          | 0.00          | 0.90              | 3.70              | 4,520               | 4,300           | 12,747           | 179                 |
| PPAP  | 12,500         | 0.00          | 0.16              | 62.76             | 13,380              | 4,720           | 8,332            | 259                 |
| PPSP  | 2,730          | 0.00          | -1.80             | -5.86             | 3,500               | 2,450           | 22,846           | 196                 |
| PAS   | 20,250         | 1.25          | -0.98             | 100               | 22,000              | 19,980          | 25,907           | 1,737               |

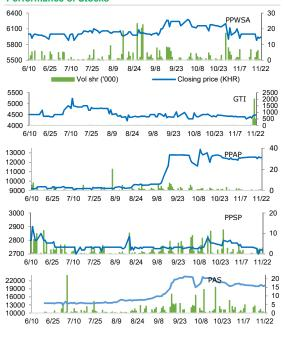
1D = 1 Day; 1M= 1 Month; MTD = Month-To-Date; YTD = Year-To-Date; Chg = Change; Vol = Volume; shr = share; Mkt cap = Market capitalization

#### **Trading Activity by Major Type of Investors**

| % of         | Sell (%) |      |      | Buy (%) |      |      |  |
|--------------|----------|------|------|---------|------|------|--|
| trading vol. | 1D       | MTD  | 3M   | 1D      | MTD  | 3M   |  |
| DI           | 39.5     | 45.6 | 40.7 | 52.1    | 42.4 | 41.4 |  |
| DS           | 0.0      | 4.4  | 3.1  | 0.0     | 0.3  | 0.2  |  |
| LC           | 0.0      | 0.0  | 0.0  | 0.0     | 0.0  | 0.0  |  |
| FI           | 60.5     | 50.0 | 55.6 | 47.9    | 57.6 | 58.5 |  |

DI: domestic individual investors; DS: domestic securities firms; LC: local general corporation; FI: foreign investors

#### Performance of Stocks



| Key Financials<br>2018 Audited | PPWSA | GTI   | PPAP   | PPSP  | PAS   |
|--------------------------------|-------|-------|--------|-------|-------|
| Revenue (KHR'bn)               | 265.1 | 482.8 | 83.8   | 59.4  | 275.6 |
| EBIT (KHR'bn)                  | 94.9  | 8.6   | 35.8   | 18.2  | 65.0  |
| Net profit (KHR'bn)            | 73.6  | 5.8   | 32.9   | 11.8  | 45.6  |
| EBIT margin (%)                | 35.8  | 1.8   | 42.7   | 30.7  | 23.6  |
| Net margin (%)                 | 27.8  | 1.2   | 39.3   | 19.9  | 16.5  |
| Revenue (% YoY)                | 13.8  | 49.0  | 9.9    | 61.1  | 21.2  |
| EBIT (%YoY)                    | 19.4  | 53.9  | 19.0   | 71.2  | 11.2  |
| Net profit (%YoY)              | 112.9 | 116.8 | 52.5   | 73.9  | 81.3  |
| EPS (KHR) (ttm)                | 846.3 | 144.7 | 1591.2 | 203.9 | 532.2 |
| P/E (x) (ttm)                  | 7.02  | 30.90 | 7.86   | 16.62 | 38.05 |
| P/B* (x) (mrq)                 | 1.05  | 0.65  | 1.56   | 0.97  | 6.05  |

NOTE: ttm= trailing-twelve months; mrq = most recent quarter;
\*Excluding equity of non-common shares for PPWSA, PPAP and PAS

#### **News Highlights**

#### Stock Market

CSX index rallies 0.81% Today, the CSX index rallied 0.81% from the previous close to 783.9 pts. PAS shares rallied 1.25% to KHR20,250 after dropping for the second day yesterday, while PPWSA shares rallied 0.34% to KHR5,940. GTI shares ended the day unchanged, but posted the biggest weekly gain of 4.19%. PPAP and PPSP shares were unmoved from the previous close at KHR12,500 and KHR2,730, a slight drop from last Friday. This week saw 35,541 shares change hands. (Source: YSC Research)

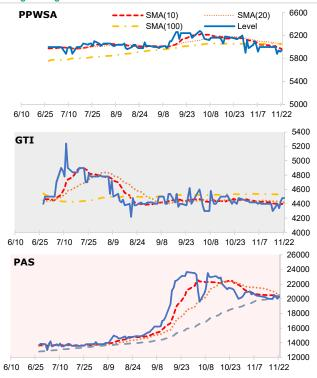
#### Corporate News

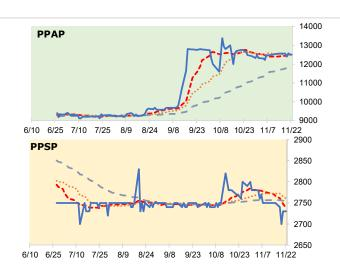
Estate Xchange to offer real estate and properties marketplace Estate Xchange (Cambodia) Plc, with Morgan Group as its strategic partner, will offer a new marketplace for real estate and properties trading. Speaking at the grand opening and signing ceremony, Ros Sovantha, the company's CEO said it was established for the purpose of garthering real estate companies, investors, property and real estate agents together to trade in the market, including sales, purchases and leasings. Focusing on residential clubs, sub-division clubs and condo clubs, Estate Xchange will only deal with properties valued \$200,000, and over, he said. To participate in this trading system and list their property, partners have to register, the properties must be legal and a hard title must be obtained at a low price compared with the market price. (Source: Khmer Times)

PhillipBank's new branch adopts new look ahead of merger with Kredit PhillipBank yesterday opened a new branch in Phnom Penh featuring a new design that will eventually be adopted by all branches in Cambodia. The new look is part of the bank's rebranding as it completes a merger with Kredit Microfinance. The opening of the branch, featuring the bank's distinctive blue and orange livery, is a milestone in PhillipBank's development as a full-service commercial bank, with the merger serving the corporate, retail, SME and microfinance segments with a countrywide footprint, according to Deputy CEO, Andrew Liew. PhillipBank has 6 branches in Phnom Penh while Kredit has 83 branches across Cambodia. The merged entity will be the third-largest branch network bank in Cambodia, offering a full range of financial services to customers across the Kingdom, and is part of Singapore-based Phillip Capital Group, one of the leading financial institutions in the region with a presence in over 16 countries and over \$35 billion of assets under management. (Source: Khmer Times)

## Yuanta Securities (Cambodia)

#### **Moving Average**





### **Relative Strength Index**











NOTE: SMA(n) = n-day simple moving average, RSI (10) = 10-day relative strength index Source: YSC Research

DISCLAIMER This report is prepared for information purposes only to whom it may concern. The information contained in this report was obtained from available sources we consider reliable, and it may be subject to change without notice. The report is not a solicitation of any offer to buy or sell any security. Neither Yuanta Securities (Cambodia) Plc nor its employees accept liability whatsoever for any loss arising from the use of the contents in this report. It is copyrighted material and may not be reproduced, transmitted, quoted, or distributed in any manner without the prior written consent of Yuanta Securities (Cambodia) Plc